Onboarding Steps for the Reseller Registration Portal:

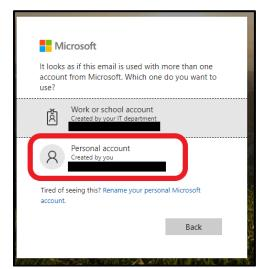
- Open an InPrivate session using Microsoft Edge
- Visit <u>https://reseller.microsoftcrmportals.com</u>
- Select Sign In in the upper right corner



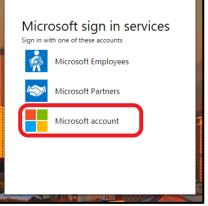
- Select the appropriate login option based on where your organization's MPN ID is managed. If your organization
 does not have an MPN ID, please reach out to the <u>Regional Service Center</u> for assistance as this is a prerequisite
 for the program.
- Note: If you receive an error when logging in, please ensure the email you are using to sign in with is associated with your organization's MPN ID as that is how the tool authenticates you as a user.
 Note: Having issues with onboard? Contact <u>DRO@microsoft.com</u> for assistance. Please include a screenshot or error log and your organization's MPN ID.

have a previous profile.	Login with Microsoft account.
Ve've made some changes we hope will simplify your login experience! If you have a revious login without a Microsoft Account, please enter your information below to issociate your profile with your Microsoft Account.	If you are creating a NEW profile OR you already have an account associated with your Microsoft account, sign in here. Login option used for organizations where their MPN ID is actively managed in Partner Membership Center (partners.microsoft.com)
ogin method for organizations that nboarded originally prior to 2018 and set p a username and password specific to ne Reseller portal	Sign in with your work account Select Sign in and then enter the user name and password that you use to sign into Office 365. Microsoft Azure, or Microsoft Dynamics CRM. Learn More Login option for organizations where their MPN ID is actively managed in Partner Center (partner.microsoft.com)

• If you receive the below screen, please select Personal Account



• If you receive the below screen, please select Microsoft Account



• Fill out the User Profile and select Save & Next

Please provide some information about yourself.		
You must complete your profile before using the feat	tures of this website.	×
Your Information		
* indicates Required field		
First Name *	Last Name *	
E-mail	Business Phone	
Privacy Statement		
Save & Next		
Select Enroll	Organization	

Legal Company Name MPN Organization Partner ID MPN Location/HQ ID	Partner Enrollment List			
Legal Company Name 🕇 MPN Organization Partner ID MPN Location/HQ ID				
There are no records to display.		MPN Organization Partner ID	MPN Locat	tion/HQ ID

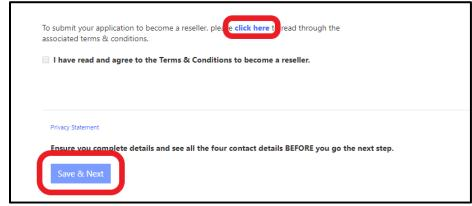
- When you land on the Enrollment form, select your **Organization** and **Location** MPN IDs in the drop-down fields. This will populate most of the required fields. Ensure all are correct and add your **organization's website**.
- Select Next to continue

Legal Company Name *	Company Tax ID	
MPN Organization Partner ID *	MPN Location/HQ ID *	
DBA Name		
egal Business Profile		
Company Address Line 1 *	Company Address Line 2	
City Name *	State/Province *	
Region *	Country *	٩
ZIP/Postal Code *	Website *	
I would like to receive Surface partner marketing comm	inications from Microsoft	
Disease Enternant		

• Input the four required contacts using the **Contact Details** button

ontact Type	Name	Email	Mobile
	ontact Type	ontact Type Name	ontact Type Name Email

- Agree to the terms and conditions
- Note: You will need to use the click here link to open the terms and conditions and scroll all the way to the bottom before you are able to check the box and proceed.
- Select Save & Next



- Use the **Associate** button to request an association to your preferred distributor.
- **Note:** You can select multiple distributors by completing the process for the first then using the associate button to go through the process again.
- Once you see an In-review status, the onboarding is complete and your request will begin the approval process

Product	Submitted On	Associated Partner	Associated Partner Type	Reseller Status	Distributor Country	Reseller Coun
			Product Submitted On Partner	Product Submitted On Partner Partner Type	Product Submitted On Partner Partner Type Reseller Status	Product Submitted On Partner Partner Type Reseller Status Country

Having issues with onboard? Contact <u>DRO@microsoft.com</u> for assistance. Please include a screenshot or error log and your organization's MPN ID.